#### **Product data sheet**

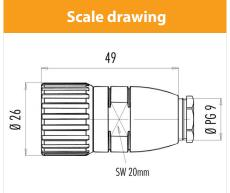
### Power connectors

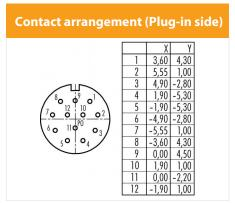


Product description M23 female cable connector, Contacts: 12, 6.0 - 10.0 mm, shielding is not possible, solder, IP67

Area **M23 series 623** Order number **99 4606 10 12** 







# You can find the assembly instructions on the next page.

# Technical data

#### **General values**

Connector design
Connector locking system
Termination
Arrangement of contacts
Wire gauge (mm)
Wire gauge (AWG)
Cable outlet
Upper limit temperature
Lower limit temperature
Customs tariff number
Packaging Unit

female cable connector screw solder left-handed max. 1.00 mm<sup>2</sup> max. 17 6.0 - 10.0 mm 125 °C - 20 °C 85369010 20

#### **Electrical values**

Rated current (40 °C) 8 A Rated voltage 150 V Rated impulse voltage 1500 V Pollution degree Overvoltage category П Insulating material group  $\geq 10^{10} \, \Omega$ Insulation resistance EMC compliance shielding is not possible Degree of protection Mechanical operation > 50 Mating cycles

## **Material**

Contact material CuSn (bronze)
Contact plating Au (gold)
Contact body material PBT/PA66
REACH SVHC CAS 7439-92-1 (Lead)

#### **Product data sheet**

# Power connectors

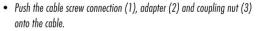


Product description M23 female cable connector, Contacts: 12, 6.0 - 10.0 mm, shielding is not possible, solder, IP67

Kodiernut

coding groove

M23 series 623 Order number 99 4606 10 12



- Strip the cable coating by 20 mm.
- Trim foil, filler and inner insulation.
- · Strip the single wires by 3.5 mm, twist and tin.
- · Solder the single wires to the contacts.
- Insert the distance shell (4).
- · Guide the insert (5) and distance shell (4) into the insert ring (6), mind that the desired coding groove of the insert (6) is pushed into the coding bar.
- Screw the adapter (2) as tight as possible.

Please note: torque for clamping screw for contact insert (5) with screw contacts:

SW 20mm

- max. 0.1 Nm for screw contacts with mating dia. 1 mm
- max. 0.2 Nm for screw contacts with mating dia. 2 mm

#### **Product data sheet**

#### Power connectors



Product description M23 female cable connector, Contacts: 12, 6.0 - 10.0 mm, shielding is not possible, solder, IP67

Area **M23 series 623** Order number **99 4606 10 12** 

### Security notices

The connector must not be connected or separated under load. Non-observance and incorrect use can result in personal injury.

The connectors are designed for use in plant, control system and electrical equipment. The end user is responsible for checking whether the connectors are suitable for use in other applications.

Connectors used in electrical circuits containing hazardous life parts must only be assembled and used by or under the supervision of persons with the requisite electrotechnical training, taking the applicable regulations and standards into account.

Connectors with degree of protection IP 67 and IP 68 are not suitable for use under water. When used outdoors, the connectors must be separately protected against corrosion. For further information about IP degrees of protection refer to 'Technical support' in the Download Centre.

To lock the cable connector to the equipment connector, the threaded ring is tightened until it is 'finger-tight' (approx. 50 cNm).